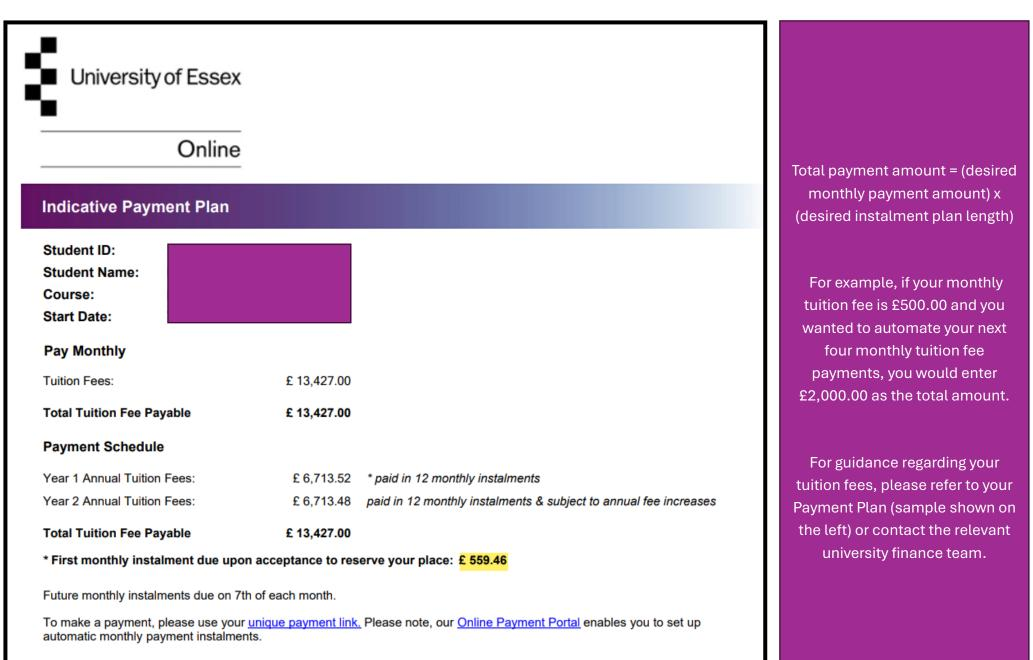


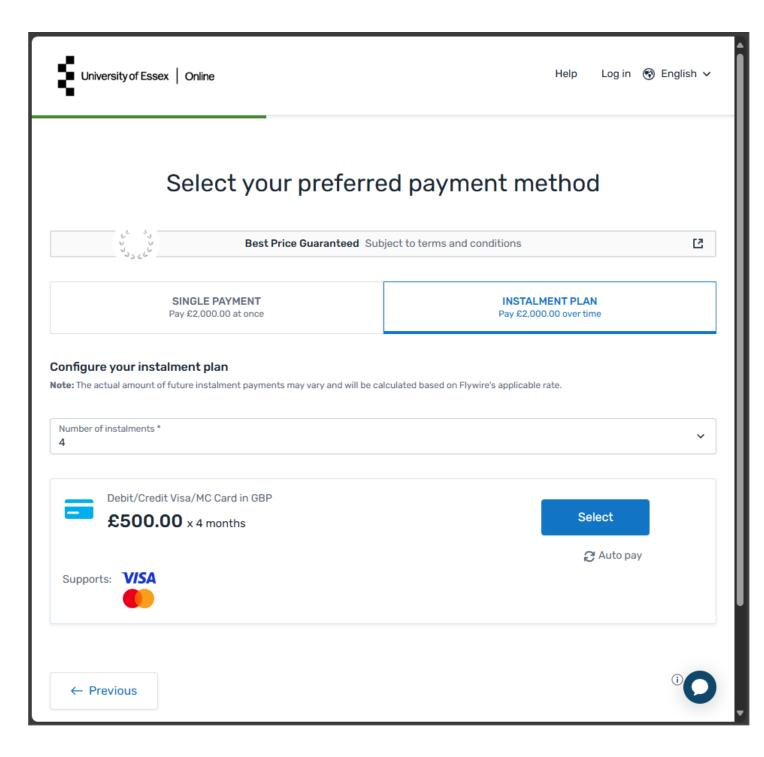
Open the Flywire payment homepage by following your payment link.

Enter the country of origin and the total amount that you would like to be paid by your instalment plan (see next page for guidance).




Payment terms

Payments are due in line with this payment plan.



Select the instalment plan payment method and confirm the number of monthly instalments that you would like your total amount to be paid over.



From this point onwards the process is identical to making a one-off payment.

This involves logging into your Flywire account or signing up to create a new one. This will enable you to review and track the status of your instalment plan and other payments by signing into your Flywire account.

After you have confirmed the payer and student details, you will be prompted to review and confirm your payment.